

Specifications

DESCRIPTION

- Brass construction
- 3/4" IPS connections

OPERATION

 Flow lever operates counterclockwise through a 90° arc with off at 6 o'clock and maximum flow at the 3 o'clock position. Shut off in clockwise direction

CARTRIDGE

Ceramic disc cartridge design

INSTALLATION

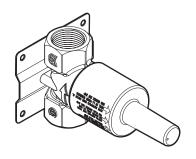
• Volume control valve must be installed with the arrow pointing in the water flow direction

STANDARDS

 Third party certified to meet CSA B-125.1, ASME A112.18.1 and all applicable requirements referenced therein including ASSE1016

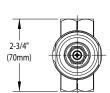
WARRANTY

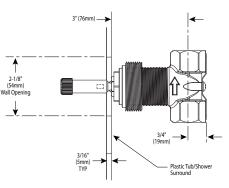
- Lifetime limited warranty against leaks, drips and finish defects to the original consumer purchaser
- 5 year warranty if used in commercial installations



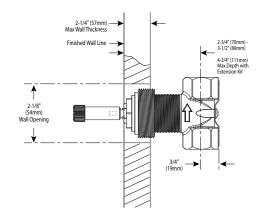
3/4" Volume Control Valve

Model: \$3600





Thin Wall



Thick Wall

CRITICAL DIMENSIONS

(DO NOT SCALE)